| | | _ | . _ | | . _ | | |
|-------|------|------|------|------|------|------|------|------|---|----------------|------|------------|------|------|
| Name: | | | | | | | | | | | | | | |

Look at the Leaf

Look at the leaf! This leaf is green. It is on the tree.

Look at the leaf! That leaf is red. It is on the ground.





Preview

Please log in to download the printable version of this worksheet.

- 3. Where is the red leaf?
 - **a.** in the water
 - **b.** on the ground
 - c. on the tree

| | | | | | | | . – – | | |
|-------|------|------|------|------|------|------|------------------|------|------|
| Name: | | | | | | | | | |

Look at the Leaf



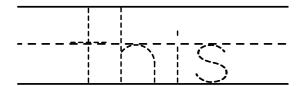
Fill in the missing letters.



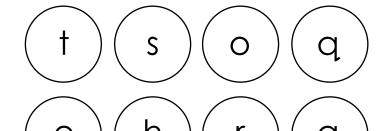
Preview

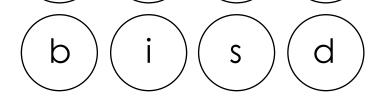
Please log in to download the printable version of this worksheet.

Trace.



Color the letters in this.





| | | . _ - | - - - | |
|-------|------|------|------|------|------|------|------|------------------|--------------|--|
| Name: | | | | | | | | | | |

Look at the Leaf

Trace the sentence. Draw a picture to match the sentence.



Preview

Please log in to download the printable version of this worksheet.

Trace.

See a green

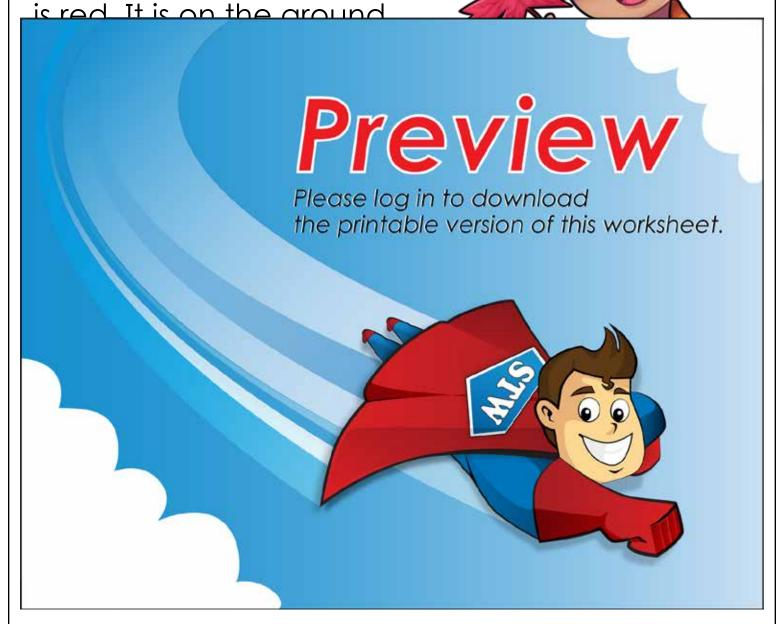
ea fon he ree.

ANSWER KEY

Look at the Leaf

Look at the leaf! This leaf is green. It is on the tree.

Look at the leaf! That leaf



ANSWER KEY

Look at the Leaf



Preview

Please log in to download the printable version of this worksheet.

