### Phonics Short-E Scavenger Hunt Activity

#### **Materials:**

Scavenger hunt worksheet (pages 2) 15 Phonics short-e word cards (pages 3-6) Scissors and scotch tape

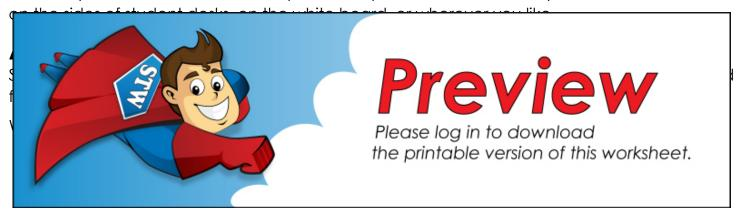
#### **Preparation**

Print the word cards on card stock or brightly-colored paper and cut them apart along the dotted lines.

Make copies of the scavenger hunt worksheet. Each student will need his or her own copy.



Hide the 15 word cards around your classroom where students will be able to find them. You can put them on chairs, on the pencil sharpener, on the back of your classroom door,



#### Management tips

- 1. You can have the kids work by themselves or with partners.
- 2. Don't be afraid to hide the facts in tough places. Kids think it's more fun when they have to search around a little.

#### Examples of good hiding spots might include:

- sticking out of a book, like a bookmark
- the back of the classroom door
- laying flat on the bookshelf
- on the back of the teacher's chair
- on the side of your computer monitor
- 3. Have a plan for students who finish early. You may want to have an assignment for them to complete when they're done, or you may have them help other students find Word Cards.

Phonics Short-E Scavenger Hunt Activity	
Find the /ĕ/ short-e words in you Write the words on this page.	or classroom.
Word 1:	Word 2:
	Preview Please log in to download the printable version of this worksheet.
Word 7:	Word 8:
Word 9:	Word 10:
Word 11:	Word 12:
Word 13:	Word 14:
Word 15:	_



Scavenger Hunt

**Short-E** 

Word Card

Scavenger Hunt

**Short-E** 

Word Card





# Preview

Please log in to download the printable version of this worksheet.



OHOH-F







Scavenger Hunt


**Short-E** 

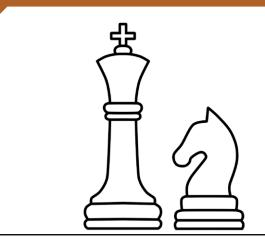
Word Card

Scavenger Hunt

**Short-E** 

Word Card








## **Preview**


Please log in to download the printable version of this worksheet.

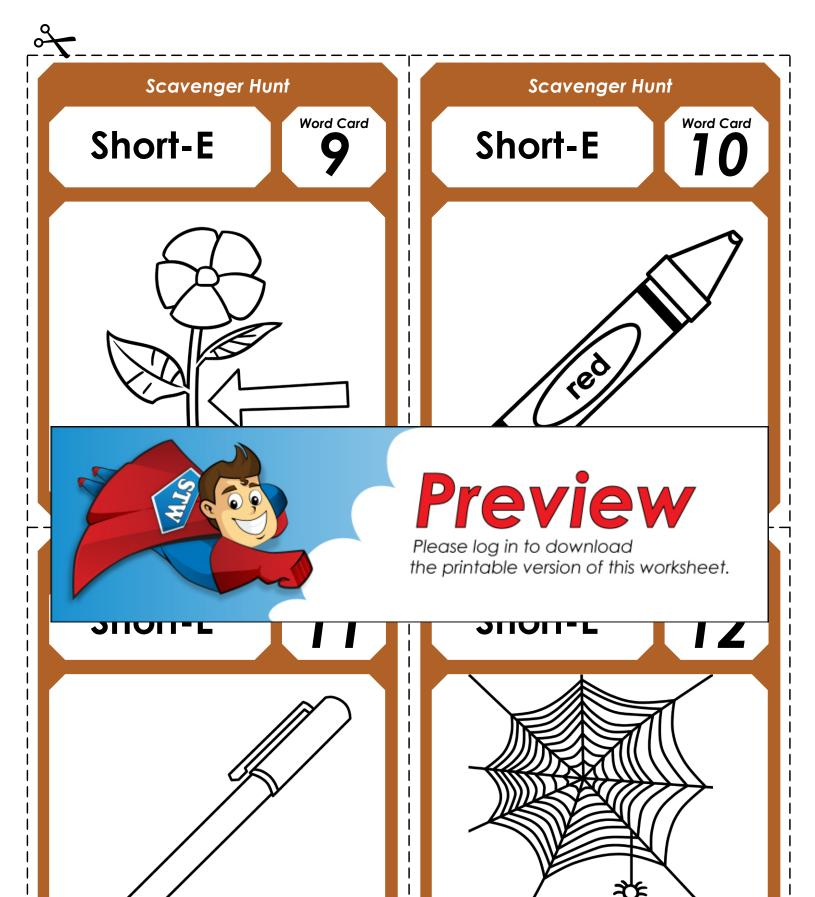
JIIOII-L











pen



Scavenger Hunt

**Short-E** 

Word Card


Scavenger Hunt

**Short-E** 

Word Card

14







## Preview

Please log in to download the printable version of this worksheet.

JIIOII-L

J

