
Phonics: Long-E Card Game

These cards can be used many different ways.

Here are a few ideas:

1. Memory Match Game

Flip the cards upside-down on a table. Students take turns flipping pairs of cards. If students flip two cards that go together (ex: picture of peas and the word peas.), then they get to keep both cards. The player with the most matches wins





Preview

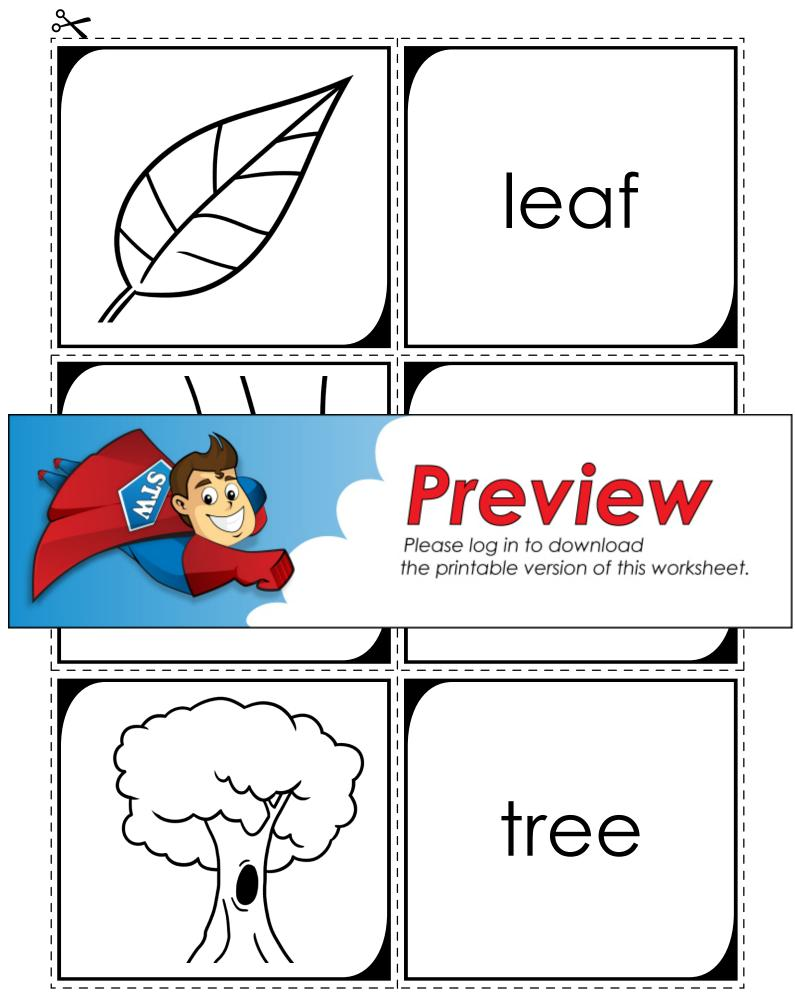
Please log in to download the printable version of this worksheet.

Then glue or tape the picture card over the top so that it can be flipped up to reveal the word below.

4. Alphabetical Order


Cut apart the word cards. Have students place them in a line, in alphabetical order.











beach



Preview

Please log in to download the printable version of this worksheet.



read