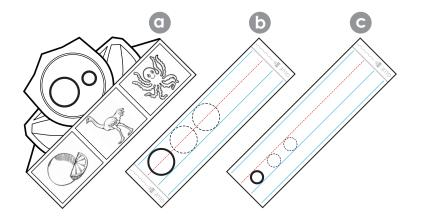
Alphabet Crown

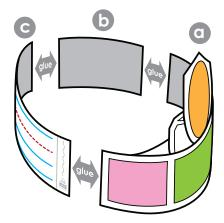
Letter O

Step 1: Print the crown on cardstock paper and cut along the bold black line.



Step 2: Color your crown.

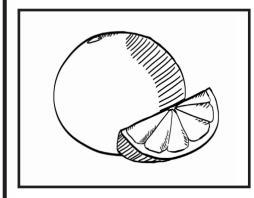
Then glue along the marked tabs and attach.







Preview

Please log in to download the printable version of this worksheet.







Alphabet Crown

Letter O

